

Lean Six Sigma Yellow Belt

Job Role Skill Set



Co-funded by the Erasmus+ Programme of the European Union

Development and Research on Innovative Vocational Skills -DRIVES – Project number 591988-EPP-1-2017-1-CZ-EPPKA2-SSA-B The European Commission support for the production of this publication under the Grant Agreement Nº 2017-3295/001-001 does not constitute an endorsement of the contents which reflects the views only of the authors, and the Commission cannot be held responsible for any use which may be made of the information contained therein.





SKILLS SET LEAN SIX SIGMA YELLOW BELT

Report Title:	Skills set Lean Six Sigma Yellow Belt		
Author(s):	H.C. Theisens, D. Harborne, T. Hesp		
Responsible	SYMBOL; LSSA	Contributing Project	
Project Partner:		Partners:	

Document data:	Status:	(draft/ <u>final</u>)	Dissemination level:	Public
Project title:	Development and Research on Innovative Vocational Educational Skills		GA No.:	2017- 3295/001-001.
WP title:	WP3 – Skills Framework		Project No.:	591988-EPP-1- 2017-1-CZ- EPPKA2-SSA-B
			Deliverable No:	D3.1
			Submission date:	30/04/2020
Keywords:	Automotive sector, skill card, skill set, job roles, ECTS, ECVET			T
Deviewed by	Damjan Ek	ert (Formal Review)	Review date:	30/04/2020
Reviewed by:			Review date:	
Approved by:	Anke Blum Richard M		Approval date:	30/04/2020

More information about DRIVES project and contact:

www.project-drives.eu





TABLE OF CONTENTS

S	Skills set Lean Six Sigma Yellow Belt1		
T	able of	Contents 2	
1	INT	RODUCTION	
	1.1	Objective	
	1.2	Purpose of the Deliverable	
	1.3	Scope of the Deliverable	
2	ECC	A Skills Definition Model	
3	SKII	LS DEFINITION FOR THE JOB ROLE "Lean Six Sigma Yellow Belt"	
	3.1	The Skills Hierarchy	
	3.2	The Skills Descriptions – Complete Skills Set Lean Six Sigma Job Roles	
4	Wo	rld Class Performance 11	
	4.1	Continuous Improvement 11	
	4.2	Customer value (VOC & CTQ) 11	
5	Dali		
	POI	cy development and deployment 12	
	5.1	cy development and deployment	
6	5.1 5.2	Policy development	
6	5.1 5.2	Policy development	
6	5.1 5.2 Proj	Policy development	
6	5.1 5.2 Proj 6.1 6.2	Policy development 12 Policy deployment 12 ject Management 13 Managing a project 13	
_	5.1 5.2 Proj 6.1 6.2	Policy development 12 Policy deployment 12 ject Management 13 Managing a project 13 Process Improvement Roadmaps 13	
_	5.1 5.2 Proj 6.1 6.2 Lev	Policy development 12 Policy deployment 12 ject Management 13 Managing a project 13 Process Improvement Roadmaps 13 el I – Creating a solid foundation 14	
_	 5.1 5.2 Proj 6.1 6.2 Leve 7.1 	Policy development 12 Policy deployment 12 ject Management 13 Managing a project 13 Process Improvement Roadmaps 13 el I – Creating a solid foundation 14 Professional Work Environment 14	
_	 5.1 5.2 Proj 6.1 6.2 Leve 7.1 7.2 7.3 	Policy development 12 Policy deployment 12 ject Management 13 Managing a project 13 Process Improvement Roadmaps 13 el I – Creating a solid foundation 14 Professional Work Environment 14 Standardized work 14	
7	 5.1 5.2 Proj 6.1 6.2 Leve 7.1 7.2 7.3 	Policy development 12 Policy deployment 12 ject Management 13 Managing a project 13 Process Improvement Roadmaps 13 el I – Creating a solid foundation 14 Professional Work Environment 14 Standardized work 14 Quality Management 15	





	8.3	Basic Quality tools	17	
9	LEVI	EL III – CREATING STABLE AND EFFICIENT PROCESSES	18	
	9.1	Process Mapping	18	
	9.2	Performance management	18	
	9.3	Performance management	19	
	9.4	Value Stream analysis	19	
	9.5	Reducing Muda (Waste)	20	
	9.6	Reducing Muri (Overburden)	20	
	9.7	Reducing Mura (Unevenness)	20	
	9.8	Value Stream Improvement	21	
	9.9	Process and Quality control	21	
1(0 LEVI	EL IV – CREATING CAPABLE PROCESSES	22	
	10.1	Statistical techniques	22	
	10.2	Distributions	22	
	10.3	Measurement Systems	23	
	10.4	Hypothesis Testing & Confidence Intervals	23	
	10.5	Tests for means, variances and proportions	23	
	10.6	Correlation and Regression	24	
A	ppendix	x A – Bloom's Taxonomy	25	
A	ppendix	x B – Lean Six Sigma certification	26	
	THEOR	ETICAL ASSESSMENT CRITERIA	26	
	Mappi	ng based on European Qualification Framework (EQF) Learning Levels	27	
A	nnexes		28	
A	nnex A	ECQA Description	28	
	ECQA -	- European Certification and Qualification Association	28	
	ECQAS	Skills Definition Model	29	
	ECQA Skill Set Strategy			
	ECQAS	Skills Assessment Model	29	





ECQA Ce	rtificate Types	31
Annex B	ECQA Coverage of Qualification Schemas	33
Mapping	based on NVQ Qualification Levels	33
Mapping	based on European Qualification Framework (EQF) Learning Levels	34
Mapping	based on ECTS and ECVET Schema	35
ECTS N	Mapping	35
ECVET	Mapping	36
Annex C	ECQA Legal Background For Certification	37
ISO/IEC 1	17024 standard for personnel certification programmes	37
ECQA an	d ISO/IEC 17024 standard	37
LIASION	with National Universities	37
Annex D	References	38





1 INTRODUCTION

1.1 OBJECTIVE

The objective of this deliverable is to provide an introduction to described Job Role within the applied skills definition model.

1.2 PURPOSE OF THE DELIVERABLE

The purpose of this deliverable is to define skills definitions of the Lean Six Sigma Yellow Belt job role within the ECQA/LSSA skills definition model.

1.3 SCOPE OF THE DELIVERABLE

The deliverable contains

- Description of the content of the Job Role
- Description of used Skill Sets and skills definitions, coverage of Qualification Schemas

The deliverable does not cover:

• Course development, as this will be done after the skill definitions clearly outlined the set of required courses.







2 ECQA SKILLS DEFINITION MODEL

A skills definition contains the following items:

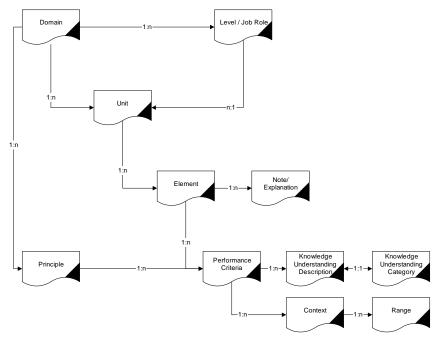


Figure 1 The Skill Definition Model (1:n = one to many relationship)

Context: A category of ranges; it represents some terminology used in a performance criterion that consists of different context, conditions or circumstances. A participant must be able to prove competence in all the different circumstances covered by the context.

Domain: An occupational category, e.g. childcare, first level management or software engineering.

Element: Description of one distinct aspect of the work performed by a worker, either a specific task that the worker has to do or a specific way of working. Each element consists of a number of performance criteria.

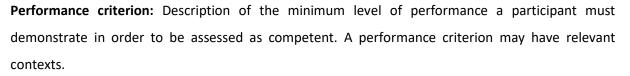
Evidence: Proof of competence.

Knowledge and understanding category: A category of knowledge and understanding descriptions.

Knowledge and understanding description: A description of certain knowledge and understanding. To be judged competent in a unit a participant must prove to have and to be able to apply all the knowledge and understanding attached to it.

NVQ (UK based): The National Vocational Qualification standard of England, Wales and N. Ireland.





Principle: A statement of good intentions; it underpins all competent domain practice.

Range: Description of a specific circumstance and condition of a performance criterion statement.

Qualification: The requirements for an individual to enter, or progress within a certain occupation.

Job Role: A certain profession that covers part of the domain knowledge. E.g. domain = Lean Six Sigma, job role = Yellow Belt.

Unit: A list of certain activities that have to be carried out in the workplace. It is the top-level skill in the UK qualification standard hierarchy and each unit consists of a number of elements.

The rationales for developing the ECQA skills definition model is based on the skills definition proposed by the DTI (Department of Trade and Industry) in the UK for the NVQ (National Vocational Qualification) standards. These models have been re-used and slightly modified by other countries when they started employing skill cards [1], [2].

ECQA standards are used to describe the skills sets delivered within the DRIVES project (<u>www.project-drives.eu</u>). Further description and rationales are attached in annexes of this document. The ECQA structure was mapped in DRIVES project to DRIVES Reference and Recognition Framework with the links to ESCO[7], EQF[8], ECTS[9] and ECVET[10]. See more in deliverable DRIVES-D4.1.1 Reference and Recognition Framework – Analysis.pdf (<u>www.project-drives.eu</u>).





3 SKILLS DEFINITION FOR THE JOB ROLE "LEAN SIX SIGMA YELLOW BELT"

3.1 THE SKILLS HIERARCHY

Using the terminology outlined in the skills definition model and including the skills identified by the "Lean Six Sigma Academy (LSSA)", the following skills hierarchy for the job roles related with "Lean Six Sigma" have been designed in the DRIVES project.

	LSSYB	LSSGB	LSSBB
U1 - World Class Performance			
E1 - Continuous Improvement	Awareness	Practitioner	Expert
E2 - Customer value (VOC & CTQ)	Awareness	Practitioner	Expert
U2 - Policy development and deployment			
E1 - Policy development	Awareness	Awareness	Expert
E2 - Policy deployment	Awareness	Awareness	Expert
E3 - Competence development	-	-	Expert
U3 - Project management			
E1 - Managing a project	Awareness	Practitioner	Expert
E2 - Process Improvement roadmaps	Awareness	Practitioner	Expert
U4 - CIMM level I - Creating a solid foundation (Structured)			
E1 - Professional work environment	Awareness	Practitioner	Expert
E2 - Standardized Work	Awareness	Practitioner	Expert
E3 - Quality Management	Awareness	Practitioner	Expert
U5 - CIMM level II - Creating a continuous improvement environment (Managed)			
E1 - Visual management	Awareness	Practitioner	Expert
E2 - Kaizen	Awareness	Practitioner	Expert
E3 - Basic Quality tools	Awareness	Practitioner	Expert
U6 - CIMM level III - Creating stable and efficient processes (Predictable)	, maioneee	i idealainei	Export
E1 - Process Mapping	Awareness	Practitioner	Expert
E2 - Performance management	Awareness	Practitioner	Expert
E3 - Basic statistics	Awareness	Practitioner	Expert
E4 - Value Stream analysis (VSM)	Awareness	Practitioner	Expert
E5 - Reducing Muda (Waste)	Awareness	Practitioner	Expert
E6 - Reducing Muri (Overburden)	Awareness	Practitioner	Expert
E7 - Reducing Mura (Unevenness)	Awareness	Practitioner	Expert
E8 - Value Stream Improvement	Awareness	Practitioner	Expert
E9 - Process and Quality control	Awareness	Practitioner	Expert
E10 - Total Productive Maintenance (TPM)	-	Awareness	Expert
U7 - CIMM level IV - Creating capable processes (Capable)		7100101000	Expert
E1 - Statistical techniques	Awareness	Practitioner	Expert
E - Distributions	Awareness	Awareness	Expert
E3 - Measurement Systems	Awareness	Practitioner	Expert
E4 - Hypothesis Testing & Confidence Intervals	Awareness	Practitioner	Expert
E4 - Trypotnesis resting a confidence intervals	Awareness	Practitioner	Expert
E6 - Correlation and Regression	Awareness	Practitioner	Expert
E7 - Process Capability and Performance	Awareness	Practitioner	Expert
E7 - Process Capability and Performance E8 - Design of Experiments (DOE)	Awareness	Practitioner	Expert
E9 - Statistical Process Control (SPC)	Awareness	Practitioner	Expert
U8 - CIMM level V - Creating future-proof processes (Sustained)			Awaranaaa
E1 - Product Lifecycle Management (PLM)	-	-	Awareness Awareness
E2 - Design for Six Sigma	-	-	
E3 - The fourth industrial revolution	-	-	Awareness





3.2 THE SKILLS DESCRIPTIONS – COMPLETE SKILLS SET LEAN SIX SIGMA JOB ROLES

Domain Acronym: LSS

Domain title: Lean Six Sigma Yellow Belt

Domain Description: Many organizations currently apply Lean Six Sigma as a holistic approach for continuous improvement. The 'Continuous Improvement Maturity Model' (CIMM) summarizes best practices and techniques of different methodologies in one framework, for different stages of maturity. The CIMM framework describes five consecutive stages: Creating a solid foundation, Creating a continuous improvement culture, Creating stable and predictable processes, Creating capable processes and Creating future-proof processes. Within Lean only the first three levels apply. For Six Sigma all five levels apply.

For each instrumental technique in the CIMM framework, it is possible to indicate the associated desired behavior. The CIMM framework identifies a number of behaviors for each improvement technique, which helps determine whether or not the implementation of the technology in question will be a success and results in a lasting impact.

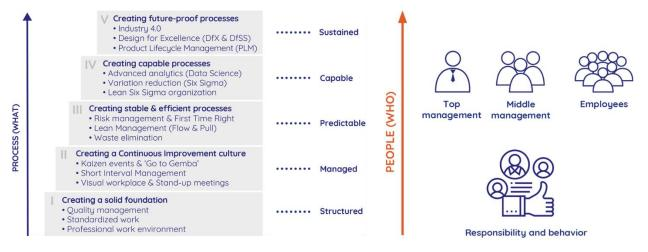


Figure 2 – CIMM Process (What) and People (Who)

Attendees that are preparing for Lean certification should a able to measure up to the first six units (U1. till U6.). Attendees that are preparing for Lean Six Sigma certification should a able to measure up to the eighth unit (U1. till U8.).





Within the domain of Lean and Six Sigma individuals can be trained and certified at different levels. The levels are listed in the Table below.

Belt level	Level
Lean Yellow Belt	Awareness
Lean Six Sigma Yellow Belt	Awareness
Lean Six Sigma Orange Belt	Foundation
Lean Green Belt	Practitioner
Lean Six Sigma Green Belt	Practitioner
Lean Black Belt	Expert
Lean Six Sigma Black Belt	Expert
Master Black Belt	Master

Tabel 1 – Overview of Lean Six Sigma jobroles

The LSSA - Lean Six Sigma Academy[®] was established in September 2009 with the objective to develop an international recognized certification scheme for all Lean and Six Sigma Belt levels. For each level the LSSA Exam Board has developed Skill sets with clear criteria for skills and competences. These Skill sets specify which of the overall Lean and Six Sigma techniques are expected to be included within certain Belt level competencies.

The LSSA Skill sets describe the assessment criteria for the theoretical and practical exam. Candidates are required to pass both elements to be recognized as a certified Lean or Lean Six Sigma Belt. Passing the theoretical exam is a pre-requisite to subscribe for the practical exam.

Lean Six Sigma training is provided by a global network of 'Accredited Training Organizations' (ATOs). Check the Drives or LSSA website for an overview of ATOs and the actual certification requirements.





4 WORLD CLASS PERFORMANCE

Acronym: LSSYB.U1

Title: World Class Performance

Description: The Unit 'World Class Performance' reviews the general philosophy of continuous improvement. It discusses the overview of different process improvement methods and the history of the most important methodologies. It also explains why continuous improvement is important.

4.1 CONTINUOUS IMPROVEMENT

Acronym: LSSYB.U1.E1

Element Title: Continuous Improvement

Element Note: The Learning Element 'Continuous Improvement' reviews the history, values and principles of the most common process improvement methodologies. Also, the culture within a continuous improvement organization as well as roles and responsibilities are reviewed.

Performance Criteria: The student must be able to show evidence of competencies for the following performance criteria (PC):

Performance Criterion	Evidence Check: The student is able to
LSSYB.U1.E1.PC1	Recall the origins of quality management, Kaizen and Lean Bloom: Remember
LSSYB.U1.E1.PC2	Understand that Lean philosophy and principles realize improvements in process lead times and efficiencies. Recall the difference between Top- Down and Bottom-Up approach. Bloom: Understand
LSSYB.U1.E1.PC3	Understand the different maturity levels of process management as described in the Continuous Improvement Maturity Model. Bloom: Understand
LSSYB.U1.E1.PC4	Recall the various continuous improvement roles and responsibilities. Bloom: Remember

Tabel 2 - Performance Criterias for the Element LSSYB.U1.E1

4.2 CUSTOMER VALUE (VOC & CTQ)

Acronym: LSSYB.U1.E2

Element Title: Customer value (VOC & CTQ)

Element Note: The Learning Element 'Customer first' reviews customer identification (internal/external), customer requirements and the CTQ-measure.

Performance Criteria: The student must be able to show evidence of competencies for the following performance criteria (PC):

Performance Criterion	Evidence Check: The student is able to
LSSYB.U1.E1.PC1	Understand the Voice of the Customer (VOC). Understand that different customers have different needs, expectations, requirements and desires. Bloom: Understand
LSSYB.U1.E1.PC2	Understand that Voice of the customer requirements need to be translated into CTQ targets and specifications. Bloom: Understand

Tabel 3 - Performance Criterias for the Element LSSYB.U1.E2





5 POLICY DEVELOPMENT AND DEPLOYMENT

Acronym: LSSYB.U2

Title: Policy development and deployment

Description: The Unit 'Policy development and deployment' reviews how policy development and deployment help organizations in defining a continuous improvement strategy and to run efficiently in achieving their objectives.

5.1 POLICY DEVELOPMENT

Acronym: LSSYB.U2.E1

Element Title: Policy development

Element Note: The Learning Element 'Policy development' explains the importance of a so-called True North and how to develop an operational excellence strategy.

Performance Criteria: The student must be able to show evidence of competencies for the following performance criteria (PC):

Performance Criterion	Evidence Check: The student is able to
LSSYB.U2.E1.PC1	Understand the meaning and importance of the organization's True North. Understand the meaning of Operational Excellence. Bloom: Understand
LSSYB.U2.E1.PC2	Understand the meaning of a transiformation roadmap for implementing continuous improvement. Bloom: Understand
LSSYB.U2.E1.PC3	Understand the cost of poor quality (COPQ) metric. Bloom: Understand

Tabel 4 - Performance Criterias for the Element LSSYB.U2.E1

5.2 POLICY DEPLOYMENT

Acronym: LSSYB.U2.E2

Element Title: Policy deployment

Element Note: The Learning Element 'Policy deployment' is focusing on the execution process of the improvement strategy. Within this element financial and performance metrics will be reviewed.

Performance Criteria: The student must be able to show evidence of competencies for the following performance criteria (PC):

Performance Criterion	Evidence Check: The student is able to
LSSYB.U2.E2.PC1	Recall that an organization's culture can influence the success of Lean Six Sigma deployment. Bloom: Remember

Tabel 5 - Performance Criterias for the Element LSSYB.U2.E2







PROJECT MANAGEMENT 6

Acronym: LSSYB.U3

Title: Project management

Description: The Unit 'Project Management' outlines the way improvement projects should be executed. A number of process improvement roadmaps is reviewed. The Unit also reviews project selection, team formation, planning and execution.

MANAGING A PROJECT 6.1

Acronym: LSSYB.U3.E1

Element Title: Managing a project

Element Note: The Learning Element 'Managing a project' reviews how to set up, plan and execute a project.

Performance Criteria: The student must be able to show evidence of competencies for the following performance criteria (PC):

Performance Criterion	Evidence Check: The student is able to
LSSYB.U3.E1.PC1	Understand the process of project selection. Bloom: Understand
LSSYB.U3.E1.PC2	Describe a proper problem statement in relation to customer requirements or complaints. Bloom: Understand

Tabel 6 - Performance Criterias for the Element LSSYB.U3.E1

6.2 PROCESS IMPROVEMENT ROADMAPS

Acronym: LSSYB.U3.E2

Element Title: Process Improvement Roadmaps

Element Note: The Learning Element 'Process Improvement Roadmaps' reviews a number of roadmaps, including PDCA and DMAIC..

Performance Criteria: The student must be able to show evidence of competencies for the following performance criteria (PC):

Performance Criterion	Evidence Check: The student is able to
LSSYB.U3.E2.PC1	Understand project management methods that are used at the shop floor for Kaizen initiatives (e.g. PDCA, A3-report). Bloom: Understand
LSSYB.U3.E2.PC2	Understand and be familiar with the problem-solving process (e.g. 8D approach). Bloom: Understand
LSSYB.U3.E2.PC3	Understand and follow the DMAIC roadmap. Bloom: Understand

Tabel 7 - Performance Criterias for the Element LSSYB.U3.E2



7 LEVEL I – CREATING A SOLID FOUNDATION

Acronym: LSSYB.U4

Title: Level I – Creating a solid foundation

Description: The Unit 'Creating a solid foundation' reviews how to achieve a solid foundation for further process improvement programs. This foundation consists of a proper and organized work environment, reliable equipment and standardized work.

7.1 PROFESSIONAL WORK ENVIRONMENT

Acronym: LSSYB.U4.E1

Element Title: Professional work environment

Element Note: The Learning Element 'Professional work environment' is about good housekeeping and how to set up a proper and safe work environment in a structured manner.

Performance Criteria: The student must be able to show evidence of competencies for the following performance criteria (PC):

Performance Criterion	Evidence Check: The student is able to
LSSYB.U4.E1.PC1	Understand how organizing the work environment, by applying 5S (Sort, Straighten, Shine, standardize, Sustain), will improve safety and moral. Bloom: Understand

Tabel 8 - Performance Criterias for the Element LSSYB.U4.E1

7.2 STANDARDIZED WORK

Acronym: LSSYB.U4.E2

Element Title: Standardized work

Element Note: The Learning Element 'Standardized work' is about implementing and improving standards and protocols.

Performance Criteria: The student must be able to show evidence of competencies for the following performance criteria (PC):

Performance Criterion	Evidence Check: The student is able to
LSSYB.U4.E2.PC1	Understand that standardized tasks are the foundation for continuous improvement. Interpret standard operating procedures (SOPs) and one-point-lessons. Bloom: Understand

Tabel 9 - Performance Criterias for the Element LSSYB.U4.E2





7.3 QUALITY MANAGEMENT

Acronym: LSSYB.U4.E3

Element Title: Quality Management

Element Note: The Learning Element 'Quality Management' is about developing procedures to identify and detect defects. Also preventing mistakes and avoiding problems is part of this element.

Performance Criteria: The student must be able to show evidence of competencies for the following performance criteria (PC):

Performance Criterion	Evidence Check: The student is able to
LSSYB.U4.E3.PC1	Understand quality procedures, the need to be disciplined and to work according procedures. Bloom: Understand

Tabel 10 - Performance Criterias for the Element LSSYB.U4.E3







8 LEVEL II – CREATING A CONTINUOUS IMPROVEMENT CULTURE

Acronym: LSSYB.U5

Title: Level II – Creating a continuous improvement culture

Description: The Unit 'Creating a continuous improvement culture' reviews how to create a continuous improvement culture at the shop floor. This Unit reviews setting up and facilitate Kaizen teams. It also reviews a number of problem-solving techniques and tools.

8.1 VISUAL MANAGEMENT

Acronym: LSSYB.U5.E1

Element Title: Visual management

Element Note: The Learning Element 'Visual management' reviews how to set up a workplace that is organized and self-explaining.

Performance Criteria: The student must be able to show evidence of competencies for the following performance criteria (PC):

Performance Criterion	Evidence Check: The student is able to
LSSYB.U5.E1.PC1	Understand the elements of a Visual Workplace and how these can help to control the improved process. Bloom: Understand

Tabel 11 - Performance Criterias for the Element LSSYB.U5.E1

8.2 KAIZEN

Acronym: LSSYB.U5.E2

Element Title: Kaizen **Element Note:** The Learning Element 'Kaizen' reviews how to organize and facilitate improvement teams at the shopfloor that work on Kaizen improvement initiatives.

Performance Criteria: The student must be able to show evidence of competencies for the following performance criteria (PC):

Performance Criterion	Evidence Check: The student is able to
LSSYB.U5.E2.PC1	Describe and understand the importance of the Kaizen principles. Participate in Kaizen events and continuous improvement initiatives. Understand the issues involved in identifying a root cause. Bloom: Understand
LSSYB.U5.E2.PC2	Participate in stand-up meetings and Scrum sessions. Bloom: Understand

Tabel 12 - Performance Criterias for the Element LSSYB.U5.E2





8.3 BASIC QUALITY TOOLS

Acronym: LSSYB.U5.E3

Element Title: Basic quality tools

Element Note: The Learning Element 'Basic quality tools' reviews techniques to visualize data and guidelines how to facilitate and participate in brainstorm sessions.

Performance Criteria: The student must be able to show evidence of competencies for the following performance criteria (PC):

Performance Criterion	Evidence Check: The student is able to
LSSYB.U5.E3.PC1	Understand brainstorm techniques: Affinity diagram, 5-Whys and Ishikawa. Participate in brainstorm sessions. Bloom: Understand
LSSYB.U5.E3.PC2	Understand basic quality tools to visualize data: Check sheet, Pareto chart, Bar chart, Pie chart and Time series plot. Bloom: Understand

Tabel 13 - Performance Criterias for the Element LSSYB.U5.E3



9 LEVEL III – CREATING STABLE AND EFFICIENT PROCESSES

Acronym: LSSYB.U6

Title: Level III – Creating stable and efficient processes

Description: The Unit 'Creating stable and efficient processes' reviews how the logistical flow of processes can be improved and made more stable, predictable and efficient. This Unit reviews tools which can be used to visualize and analyze the process flow as well as a number of tools and techniques that can be used to improve efficiency, effectiveness, productivity and agility of processes. All Level III Learning Elements and Performance Criteria follow the DMAIC structure.

DEFINE

9.1 PROCESS MAPPING

Acronym: LSSYB.U6.E1

Element Title: Process mapping

Element Note: The Learning Element 'Process Mapping' reviews a number of tools to map and analyze the flow of a process.

Performance Criteria: The student must be able to show evidence of competencies for the following performance criteria (PC):

Performance Criterion	Evidence Check: The student is able to
LSSYB.U6.E1.PC1	Understand the Spaghetti diagram Bloom: Understand
LSSYB.U6.E1.PC2	Understand the importance of process mapping to visualize the flow of activities and decisions within a process. Bloom: Understand
LSSYB.U6.E1.PC3	Understand Little's Law. Bloom: Understand

Tabel 14 - Performance Criterias for the Element LSSYB.U6.E1

MEASURE

9.2 PERFORMANCE MANAGEMENT

Acronym: LSSYB.U6.E2

Element Title: Performance management

Element Note: The Learning Element 'Performance management' reviews performance metrics for both logistics as for quality.

Performance Criteria: The student must be able to show evidence of competencies for the following performance criteria (PC):

Performance Criterion	Evidence Check: The student is able to
LSSYB.U6.E2.PC1	Recall performance metrics related to time (e.g. takt time, cycle time and lead time). Bloom: Remember
LSSYB.U6.E2.PC2	Recall performance metrics related to quality (e.g. PPM and Yield). Bloom: Remember

Tabel 15 - Performance Criterias for the Element LSSYB.U6.E2





9.3 PERFORMANCE MANAGEMENT

Acronym: LSSYB.U6.E3

Element Title: basic statistics

Element Note: The Learning Element 'Basic statistics' reviews different types of data, measurement scales and data collection tools. Also a set of measures (statistics) that characterizes a given set of data are reviewed.

Performance Criterion	Evidence Check: The student is able to
LSSYB.U6.E3.PC1	Recall the different types of data and that there is a difference between counting and measuring. Bloom: Remember
LSSYB.U6.E3.PC2	Understand tools for collecting data such as data sheets and check sheets. Bloom: Understand

Tabel 16 - Performance Criterias for the Element LSSYB.U6.E3

ANALYZE

9.4 VALUE STREAM ANALYSIS

Acronym: LSSYB.U6.E4

Element Title: Value Stream Analysis

Element Note: The Learning Element 'Value Stream Analysis' reviews how to create a Value Stream Map of the current situation.

Performance Criteria: The student must be able to show evidence of competencies for the following performance criteria (PC):

Performance Criterion	Evidence Check: The student is able to
LSSYB.U6.E4.PC1	Understand the difference between value adding and non-value adding activities. Bloom: Understand
LSSYB.U6.E4.PC2	Understand that Value Stream Mapping is a technique for identifying waste and non-value adding activities. Bloom: Understand

Tabel 17 - Performance Criterias for the Element LSSYB.U6.E4



IMPROVE

9.5 REDUCING MUDA (WASTE)

Acronym: LSSYB.U6.E5

Element Title: Reducing Muda (Waste)

Element Note: The Learning Element 'Reducing Muda' reviews how to identify and eliminate Waste in the organization and its processes.

Performance Criteria: The student must be able to show evidence of competencies for the following performance criteria (PC):

Performance Criterion	Evidence Check: The student is able to
LSSYB.U6.E5.PC1	Identify the eight types of process Waste (Muda): Overproduction, Waiting, Transport, Overprocessing, Inventory, Movement, Defects and Unused expertise. Bloom: Understand

Tabel 18 - Performance Criterias for the Element LSSYB.U6.E5

9.6 REDUCING MURI (OVERBURDEN)

Acronym: LSSYB.U6.E6

Element Title: Reducing Muri (Overburden)

Element Note: The Learning Element 'Reducing Muri' reviews how to identify overburden in the organization. This element also reviews how to implement flow and work balancing to reduce overburden.

Performance Criterion	Evidence Check: The student is able to
LSSYB.U6.E6.PC1	Understand the meaning of Flow. Bloom: Understand
LSSYB.U6.E6.PC2	Recall the meaning of Work balancing. Bloom: Remember

Tabel 19 - Performance Criterias for the Element LSSYB.U6.E6

9.7 REDUCING MURA (UNEVENNESS)

Acronym: LSSYB.U6.E7

Element Title: Reducing Mura (Unevenness)

Element Note: The Learning Element 'Reducing Mura' reviews how to identify unevenness in the organization and its processes. This element also reviews a number of techniques to reduce unevenness.

Performance Criteria: The student must be able to show evidence of competencies for the following performance criteria (PC):

Performance Criterion	Evidence Check: The student is able to
LSSYB.U6.E7.PC1	Understand the meaning of Pull. Bloom: Understand
LSSYB.U6.E7.PC2	Recall the basic principles of volume leveling, type leveling and one piece flow. Bloom: Remember

Tabel 20 - Performance Criterias for the Element LSSYB.U6.E7





9.8 VALUE STREAM IMPROVEMENT

Acronym: LSSYB.U6.E8

Element Title: Value Stream Improvement

Element Note: The Learning Element 'Value Stream Improvement' reviews how the techniques and tools that reduce Muda, Muri and Mura can be applied in constructing a Future State Value Stream Map.

Performance Criteria: The student must be able to show evidence of competencies for the following performance criteria (PC):

Performance Criterion	Evidence Check: The student is able to
LSSYB.U6.E8.PC1	Recall the difference between current state and future state Value Stream
	Mapping. Bloom: Remember

Tabel 21 - Performance Criterias for the Element LSSYB.U6.E8

CONTROL

9.9 PROCESS AND QUALITY CONTROL

Acronym: LSSYB.U6.E9

Element Title: Process and Quality control

Element Note: The Learning Element 'Process and Quality control' looks at how results that have been achieved in process improvement projects can be sustained. This element reviews the following techniques and principles: Process FMEA, Control plan, Jidoka and Poka Yoke.

Performance Criteria: The student must be able to show evidence of competencies for the following performance criteria (PC):

Performance Criterion	Evidence Check: The student is able to
LSSYB.U6.E9.PC1	Understand the importance of First Time Right principles. Understand the work has to be stopped when there is a quality problem (Jidoka). Identify opportunities to apply Poka Yoke to avoid quality problems. Bloom: Understand

Tabel 22 - Performance Criterias for the Element LSSYB.U6.E9





10 LEVEL IV – CREATING CAPABLE PROCESSES

Acronym: LSSYB.U7

Title: Level III – Creating Capable Processes

Description: The Unit 'Creating Capable Processes' focuses on reducing variation in a stable process with the objective to create a process capable of meeting customer requirements. This Unit reviews the application of Six Sigma and statistical tools used to assure a valid and reliable performance measurement system, to collect data and to analyze the performance of processes. Six Sigma focuses on quality breakthrough improvement projects. All Level IV Learning Elements and Performance Criteria follow the DMAIC structure.

MEASURE

10.1 STATISTICAL TECHNIQUES

Acronym: LSSYB.U7.E1

Element Title: Statistical techniques

Element Note: The Learning Element 'Statistical techniques' reviews a number of metrics that are often used in Six Sigma projects. The element also reviews a number of sampling methods for assuring data accuracy and integrity.

Performance Criteria: The student must be able to show evidence of competencies for the following performance criteria (PC):

Performance Criterion	Evidence Check: The student is able to
LSSYB.U7.E1.PC1	Understand the difference between special cause and common cause variation. Bloom: Understand
LSSYB.U7.E1.PC2	Understand it is important to follow systematic data collection. Bloom: Understand

Tabel 23 - Performance Criterias for the Element LSSYB.U7.E1

10.2 DISTRIBUTIONS

Acronym: LSSYB.U7.E2

Element Title: Distributions

Element Note: The Learning Element 'Distributions' reviews a number of continuous and discrete distributions. The element also reviews the central limit theorem and a number of probability concepts.

Performance Criteria: The student must be able to show evidence of competencies for the following performance criteria (PC):

Performance Criterion	Evidence Check: The student is able to
LSSYB.U7.E2.PC1	Recall that many processes are normally distributed. Bloom: Remember

 Tabel 24 - Performance Criterias for the Element LSSYB.U7.E2



10.3 MEASUREMENT SYSTEMS

Acronym: LSSYB.U7.E3

Element Title: Measurement Systems

Element Note: The Learning Element 'Measurement Systems' reviews how to evaluate measurement systems.

Performance Criteria: The student must be able to show evidence of competencies for the following performance criteria (PC):

Performance Criterion	Evidence Check: The student is able to
LSSYB.U7.E3.PC1	Recall a measurement procedure demonstrates variation. Bloom:
	Remember

Tabel 25 - Performance Criterias for the Element LSSYB.U7.E3

ANALYZE

10.4 HYPOTHESIS TESTING & CONFIDENCE INTERVALS

Acronym: LSSYB.U7.E4

Element Title: Hypothesis Testing & Confidence Intervals

Element Note: The Learning Element 'Hypothesis Testing & Confidence Intervals' reviews test methods that are used to test a hypothesis. This Learning Element also discusses Confidence Intervals that indicate the reliability of test conclusions.

Performance Criteria: The student must be able to show evidence of competencies for the following performance criteria (PC):

Performance Criterion	Evidence Check: The student is able to
LSSYB.U7.E4.PC1	Recall the basic principles of hypothesis testing. Bloom: Remember
LSSYB.U7.E4.PC2	Recall the basic principles of confidence intervals. Bloom: Remember

Tabel 26 - Performance Criterias for the Element LSSYB.U7.E4

10.5 TESTS FOR MEANS, VARIANCES AND PROPORTIONS

Acronym: LSSYB.U7.E5

Element Title: Tests for means, variances and proportions

Element Note: The Learning Element 'Tests for means, variances and proportions' reviews the most common hypothesis tests to investigate the difference between population means (μ); difference in variances (σ); difference in proportion (p) and difference in counts (λ). Also the ANOVA analysis is reviewed.

Performance Criteria: The student must be able to show evidence of competencies for the following performance criteria (PC):

Performance Criterion	Evidence Check: The student is able to
LSSYB.U7.E5.PC1	Recall the basic principles of hypothesis testing. Bloom: Remember

 Tabel 27 - Performance Criterias for the Element LSSYB.U7.E5



10.6 CORRELATION AND REGRESSION

Acronym: LSSYB.U7.E6

Element Title: Correlation and Regression

Element Note: The Learning Element 'Correlation and Regression' describes the predictive models using regression techniques to determine the relation between factors on a response.

Performance Criteria: The student must be able to show evidence of competencies for the following performance criteria (PC):

Performance Criterion	Evidence Check: The student is able to
LSSYB.U7.E6.PC1	Recall the basic principles of correlation. Bloom: Remember
LSSYB.U7.E6.PC2	Recall the basic principles of linear regression. Bloom: Remember

Tabel 28 - Performance Criterias for the Element LSSYB.U7.E6







APPENDIX A – BLOOM'S TAXONOMY

In addition to specifying content, each performance criteria in this skill set also indicates the intended complexity level of the test questions for each topic. These levels are based on 'Levels of Cognition' (from Bloom's Taxonomy – Revised, 2001), and can be used to create learning outcomes for students.

The Taxonomy of Educational Objectives, often called Bloom's Taxonomy, is a classification of the different objectives that educators set for students (learning objectives). The taxonomy was proposed in 1956 by Benjamin Bloom, an educational psychologist at the University of Chicago. During the nineties, Lorin Anderson a former student of Bloom revisited the cognitive domain in the learning taxonomy. Bloom's Taxonomy divides educational objectives into three 'domains': Affective, Psychomotor and Cognitive. This Skill set only notices the Cognitive domain. The 'Levels of Cognition' are in rank order - from least complex to most complex.

Remember

Recall or recognize terms, definitions, facts, ideas, materials, patterns, sequences, methods, principles, etc. The LSSA uses the following verb at this level: Recall.

Understand

Read and understand descriptions, communications, reports, tables, diagrams, directions, regulations, etc. The LSSA uses the following verbs at this level: Describe, Follow, Identify, Interpret, Participate, Understand.

Apply

Know when and how to use ideas, procedures, methods, formulas, principles, theories, etc. The LSSA uses the following verbs at this level: Apply, Assess, Assure, Calculate, Convert, Define, Demonstrate, Divide, Eliminate, Empower, Facilitate, Implement, Motivate, Organize, Plan, Prepare, Present, Promote, Propagate, Review, Select, Standardize, Support, Use.

Analyze

Break down information into its constituent parts and recognize their relationship to one another and how they are organized; identify sublevel factors or salient data from a complex scenario. The LSSA uses the following verbs at this level: Analyze, Construct, Deploy, Design, Develop, Distinguish, Evaluate, Lead, Manage, Translate.

Evaluate

Make judgments about the value of proposed ideas, solutions, etc., by comparing the proposal to specific criteria or standards. The LSSA does not uses this level in their skill sets.

Create

Put parts or elements together in such a way as to reveal a pattern or structure not clearly there before; identify which data or information from a complex set is appropriate to examine further or from which supported conclusions can be drawn. The LSSA does not uses this level in their skill sets.





APPENDIX B – LEAN SIX SIGMA CERTIFICATION


THEORETICAL ASSESSMENT CRITERIA

The assessment criteria for the theoretical exam are as follows:

- The Lean Green Belt theoretical exam consists of 40 multiple choice questions.
- The duration of the Lean Green Belt exam is 120 minutes.
- The Lean Six Sigma Green Belt theoretical exam consists of 60 multiple choice questions.
- The duration of the Lean Six Sigma Green Belt exam is 180 minutes.
- The pass mark for the exams is set at 63% (25 marks or more required to pass).
- The exam is Open book, where a maximum of 2 books are allowed.
- A calculator or statistical software (e.g. Minitab) is allowed.
- You must be able to identify yourself with photographic ID.

If you pass you will receive a 'Partial certificate' from the LSSA that states you passed the theoretical exam. You will receive the 'Full certificate' if you pass the practical assessment within a maximum period of three years after passing the theoretical exam.





MAPPING BASED ON EUROPEAN QUALIFICATION FRAMEWORK (EQF) LEARNING LEVELS

Level	Knowledge	Example
Level 1	Basic general knowledge	
Level 2	Basic factual knowledge of a field of work or study	
Level 3	Knowledge of facts, principles, processes and general concepts, in a field of work or study	Yellow Belt
Level 4	Factual and theoretical knowledge in broad contexts within a field of work or study	
Level 5	Comprehensive, specialised, factual and theoretical knowledge within a field of work or study and an awareness of the boundaries of that knowledge	
Level 6	Advanced knowledge of a field of work or study, involving a critical understanding of theories and principles	Green Belt
Level 7	 Highly specialised knowledge, some of which is at the forefront of knowledge in a field of work or study, as the basis for original thinking and/or research Critical awareness of knowledge issues in a field and at the interface between different fields 	Black Belt
Level 8	Knowledge at the most advanced frontier of a field of work or study and at the interface between fields	Master Black Belt

Tabel 29 - Mapping with EQF framework





ANNEXES

The annex provides overview of used skills set, coverage of Qualification Schemas and Legal background for Certification

ANNEX A ECQA DESCRIPTION

ECQA – EUROPEAN CERTIFICATION AND QUALIFICATION ASSOCIATION

ECQA standards are used to describe the skills sets delivered within the DRIVES project (<u>www.project-drives.eu</u>). ECQA is the pilot Certification body, which structure is mapped to DRIVES Reference and Recognition Framework providing the EU-wide overview of training courses and possible certifications, and micro-credentials. DRIVES Reference and Recognition Framework provides links to ESCO[7], EQF[8], ECTS[9] and ECVET[10]. See more in deliverable DRIVES-D4.1.1 Reference and Recognition Framework – Analysis.pdf (<u>www.project-drives.eu</u>).

Europe Wide Certification

The ECQA is the result of a number of EU supported initiatives in the last ten years where in the European Union Life Long Learning Programme different educational developments decided to follow a joint process for the certification of persons in the industry.

Through the ECQA it becomes possible that you attend courses for a specific profession in e.g. Spain and perform a Europe wide agreed test at the end of the course.

Access to a Vast Pool of Knowledge

ECQA currently supports 27 professions in Europe and with the continuous support until 2012 by the European Commission the pool is growing to 30 certified professions in Europe. ECQA offers certification for professions like IT Security Manager, Innovation Manager, EU project manager, E-security Manager, E-Business Manager, E-Strategy Manager, SW Architect, SW Project Manager, IT Consultant for COTS selection, Internal Financial Control Assessor (COSO/COBIT based), Interpersonal Skills, Scope Manager (Estimation Processes), Configuration Manager, Safety Manager, and so forth.

The ECQA guide can be downloaded at <u>www.ecqa.org</u> -> Guidelines.

Defined procedures are applied for:

• Self assessment and learning



- <u>http://www.ecqa.org/fileadmin/documents/Self_Assessment/eucert-users-self-assessment-</u>
 <u>learning-guide-v5-doc.pdf</u>
- Exam performance
- <u>http://www.ecqa.org/fileadmin/documents/ECQA_Exam_Guide_Participant_v2.pdf</u>

ECQA SKILLS DEFINITION MODEL

The ECQA skills definition model, used for Job Role definition, is described in section 2 of this document.

ECQA SKILL SET STRATEGY

Imagine that in the future Europeans will have a skill set like a card with a chip which stores your skill profile to fulfil specific professions, job roles, and tasks. It's working like an ID card. This future scenario requires -

- A standard way to describe a skill set for a profession, job, or specific task.
- A standard procedure to assess the skill and to calculate and display skill profiles.

Such a common set of skill sets in Europe is needed due to the free mobility of workers. European countries such as UK, The Netherlands, and France already have well established open universities which support APL (Accreditation of Prior Learning). In APL the skills of students are assessed, already gained skills are recognised, and only for the skill gaps a learning plan is established. The skill assessment bases on defined skill units and a skill profile displaying how much of the skill units are covered.

In a previous project CREDIT (Accreditation of Skills via the Internet) [1] in which some of the project partners were involved such an Internet based skills assessment system has been built. Therefore another possible scenario of the future is that representative educational bodies per country in Europe maintain skill profiles in databases which can be accessed via defined ID codes for people.

ECQA SKILLS ASSESSMENT MODEL

Step 1 – Browse a Skills Set: You select a set of skills or competencies, which are required by your profession or job using national standards or your company standards. You browse different skills cards and select a job role you would like to achieve.

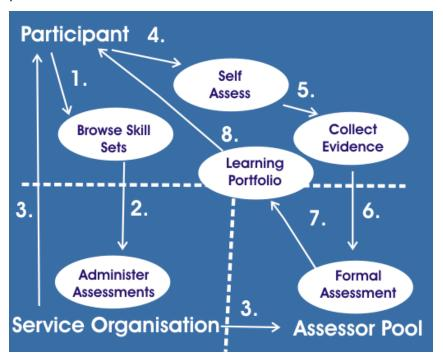
Step 2 – Register for Self Assessment with a Service Unit : This can be a service unit inside your own company (e.g. a personnel development department) or a skills card and assessment provider outside





your company which offers skills assessment services. In case of the Safety Manager Project the registration will automatically assign a predefined service unit.

Step 3 – Receive an Account for Self-Assessment and Evidence Collection : With the registration you automatically received an account to login to the working space in which you can go through the steps of online self assessment and the collection of evidences to prove that you are capable of certain performance criteria.




Picture 1: Basic steps of the skills assessment model

Step 4 – Perform Self Assessment: You log into the system , browse through the skills required and self assess performance criteria, whole elements or whole units with a standard evaluation scale of non-applicable, not adequate, partially adequate, largely adequate, and fully adequate. A skills gaps profile can be generated and printed illustrating in which areas your self assessment shows improvement potentials.

Testing of Skills (Addition to Step 4) – The system provides a multiple-choice test for each performance criteria so that you can check your capabilities as realistically as possible.

Step 5 – Collect Evidences: Before you want to enter any formal assessment you need to prove your skills by evidences. Evidences can be any electronic files (sample documents, sample graphics, results of some analysis, etc.) or any references with details (e.g. a certificate received from a certain





institution). Evidences you can then link to specific performance criteria or whole elements of skills units.

Testing of Skills (Addition to Step 5) – In traditional learning schemes people have always needed to go to a learning institution (university, accreditation body, professional body, etc.) to take exams and they received a certificate if they pass. This traditional approach however is insufficient when it comes to measuring experience and (soft) skills learned on the job and fails to give recognition to skills gathered on the job. The APL (Accreditation of Prior Learning) approach, by contrast, collects so called evidences. Evidences can be certificates obtained in the traditional way, but also references from previous employers, materials from previous projects in which the person took ownership of results (e.g. a test plan) to prove their capability, as well as any kind of proof of competence gathered on the job. The assessors will then evaluate the evidences provided and not only rely on certificates and exams.

Step 6 – Receive Formal Assessment: Formal assessors are assigned by the service unit to the skills assessment. Once formal assessors log into the system they automatically see all assigned assessments. They select the corresponding one and can see the uploaded evidences. They then formally assess the evidences and assess the formal fulfilment of performance criteria, whole elements or whole units with a standard evaluation scale of non-applicable, not adequate, partially adequate, largely adequate, and fully adequate. In case of missing competencies they enter improvement recommendations, a well as learning options.

Step 7 – Receive Advise on Learning / Improvement Options: After the formal assessment the participants log into the system and can see the formal assessment results from the assessors, can print skills gaps profiles based on the assessor results, and can receive and print the improvement recommendations and learning options. If required, the generation of learning options can also be automated through the system (independent from assessor advises).

ECQA CERTIFICATE TYPES

In the standard test and examination procedures for levels of certificates are offered:

- Course Attendance Certificate
 - Received after course attendance
 - Modular per Element
- Course / Test Certificate
 - Test in a test system (European pool of test questions)
 - o 67% satisfaction per element





- Summary Certificate
 - Overview of covered elements where the student passed the test, all elements shall be covered
 - Generation of certificate
- Professional Certificate
 - Uploading applied experiences for review by assessors
 - Rating by assessors
 - Observation of 2 years

The certificates show credited elements in comparison to all required.





ANNEX B ECQA COVERAGE OF QUALIFICATION SCHEMAS

MAPPING BASED ON NVQ QUALIFICATION LEVELS

Qualification / training levels: Five levels of qualification / training are defined by European legislation and this structure can be used for comparability of vocational qualifications from the different European countries.

- Level 1: semi-skilled assistant performing simple work •
- Level 2: basic employee performing complex routines and standard procedures
- Level 3: skilled professional with responsibility for others and performing independent • implementation of procedures
- Level 4: middle management & specialist performing tactical an strategic thinking •
- Level 5: professional / university level •

In most cases the same job role can be offered on different levels. e.g. IT Security Manager Basic Level (NVQ level 2), IT Security Manager Advanced level (NVQ Level 3), and IT Security Manager Expert Level (NVQ Levels 4 and 5).

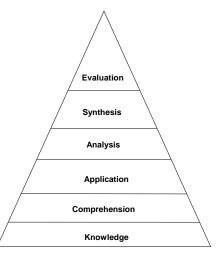


MAPPING BASED ON EUROPEAN QUALIFICATION FRAMEWORK (EQF) LEARNING LEVELS

• Six level taxonomy:

Level 0: I never heard of it

- 1. Knowledge (I can define it):
- 2. Comprehension (I can explain how it works)
- 3. Application (I have limited experience using it in simple situations)
- 4. Analysis (I have extensive experience using it in complex situations)
- 5. Synthesis (I can adapt it to other uses)
- 6. Evaluation (I am recognized as an expert by my peers)



Picture 3: Blooms Learning levels

Level	Knowledge	Example
Level 1	Basic general knowledge	
Level 2	Basic factual knowledge of a field of work or study	
Level 3	Knowledge of facts, principles, processes and general concepts, in a field of work or study	Six Sigma Yellow Belt
Level 4	Factual and theoretical knowledge in broad contexts within a field of work or study	
Level 5	Comprehensive, specialised, factual and theoretical knowledge within a field of work or study and an awareness of the boundaries of that knowledge	
Level 6	Advanced knowledge of a field of work or study, involving a critical understanding of theories and principles	Six Sigma Green Belt
Level 7	 Highly specialised knowledge, some of which is at the forefront of knowledge in a field of work or study, as the basis for original thinking and/or research Critical awareness of knowledge issues in a field and at the interface between different fields 	Six Sigma Black Belt

Development and Research on Innovative Vocational Skills -DRIVES – Project number 591988-EPP-1-2017-1-CZ-EPPKA2-SSA-B The European Commission support for the production of this publication under the Grant Agreement Nº 2017-3295/001-001 does not in

The European Commission support for the production of this publication under the Grant Agreement Nº 2017-3295/001-001 does not constitute an endorsement of the contents which reflects the views only of the authors, and the Commission cannot be held responsible for any use which may be made of the information contained therein.



Co-funded by the Erasmus+ Programme of the European Union

*	
*	
*	*

Level	Knowledge	Example
Level	Knowledge at the most advanced frontier of a field of work or study and at the interface between fields	Six Sigma Master Black Belt

Picture 4 : EQF Learning levels

MAPPING BASED ON ECTS AND ECVET SCHEMA

ECQA has established a procedure to map ECQA skills sets onto the ECTS (European Credit Transfer

System) and the ECVET framework n the European Union.

A job role is assigned ECTS and ECVET points using a defined framework.

ECTS Mapping

Each element of the skills set is assigned hours of lecturing and exercises. These hours determine the ECTS points which are then agreed among a cluster on different universities in Europe.

Level	Knowledge	AQUA	ECTS	Safety Manager	ECTS
Level 1	Basic general knowledge	-		-	
Level 2	Basic factual knowledge of a field of work or study	-		-	
Level 3	Knowledge of facts, principles, processes and general concepts, in a field of work or study				
Level 4	Factual and theoretical knowledge in broad contexts within a field of work or study				
Level 5	Comprehensive, specialized, factual and theoretical knowledge within a field of work or study and an awareness of the boundaries of that knowledge				
Level 6	Advanced knowledge of a field of work or study, involving a critical understanding of theories and principles	AQUA - Automotive Quality Integrated Skills - presentations / theory	3	AQUA - Automotive Quality Integrated Skills - presentations / theory	3
Level 7	 Highly specialized knowledge, some of which is at the forefront of knowledge in a field of work or study, as the basis for original thinking and/or research Critical awareness of knowledge issues in a field and at the interface between different fields 	AQUA - Automotive Quality Integrated Skills - with exercises to apply on nan example (e.g. ESCL)	4	AQUA - Automotive Quality Integrated Skills - with exercises to apply on nan example (e.g. ESCL)	4
Level 8	Knowledge at the most advanced frontier of a field of work or study and at the interface between fields	AQUA - Automotive Quality Integrated Skills - implementation in a research at PhD level / with link to a real project	5	AQUA - Automotive Quality Integrated Skills - implementation in a research at PhD level / with link to a real project	5

Picture 5 : Example Automotive Quality Engineer and Safety Manager

The 2 job roles illustrated in the picture above have been assigned to ECTS and are taught using the same skills set at industry and also universities.





ECVET Mapping

Also ECQA provides a framework to assign ECVET points onto elements of the skills set. The ECQA guidance recommends to offer the ECQA course (which is offered as a lecture at university) as a short course (2 weeks with exercises) in industry to retrain for a job role in industry. The recommended size is 30 ECVET points in total. The lecturing time and exercise per element determine how many ECVET points ae assigned to an element of the skills set.

Automotive Quality Engineer			
			ECVET L7&8
U1	4	U1.E1: Introduction	2
		U1.E2: Organisational Readiness	2
U2	32	U2.E1 Life Cycle	8
		U2.E2 Requirements	8
		U2.E3 Design	8
		U2.E4 Test and Integration	8
U3	12	U3.E1: Capability	2
		U3.E2: Hazard and Risk Management	8
		U3.E3 Assessment and Audit	2
U4	12	U4.E1: Measurement	6
		U4.E2: Reliability	6
		ECVET Points Total	60

Picture 6 : ECVET Mapping example - Automotive Quality Engineer

Functional Safety Manager / Engineer			
			ECVET L7&8
U1	2	U1.E1 International Standards	1
		U1.E2 Product Life Cycle	1
		U1.E3 Terminology	
U2	4	Safety management on organisational	1
		Safety Case Definition	1
		Overview of Required Engineering an	1
		Establish and Maintain Safety Plannin	1
U3	16	System Hazard Analysis and Safety Co	4
		Integrating Safety in System Design &	4
		Integrating Safety in Hardware Design	4
		Integrating Safety in Software Design	4
U4	4	Integration of Reliability in Design to	2
		Safety in the Production, Operation an	2
U5	4	Legal aspects and Liabilities	2
		Regulatory & Qualification Requireme	2
		ECVET Points Total	30

Picture 7 : ECVET Mapping example – Functional Safety Manager / Engineer





ANNEX C ECQA LEGAL BACKGROUND FOR CERTIFICATION

ISO/IEC 17024 STANDARD FOR PERSONNEL CERTIFICATION PROGRAMMES

The ISO/IEC 17024 standard describes standard processes for the examination and certification of people. Some of the basic principles described include:

- Standard exam procedure
- Standard certification procedure
- Identification of persons receiving the certificate
- Independence of examiner and trainer
- Certification system that allows to log the exam to keep a record/proof that the examinee passed the exam
- Mapping of processes towards ISO 17024

ECQA AND ISO/IEC 17024 STANDARD

- ECQA defined standard exam processes
- ECQA defined standard certification processes
- ECQA developed an exam system that generates random exams and corrects exams.
- ECQA developed a certification database to identify persons and map them to exam results
- ECQA established a mapping onto the ISO 17024 norm and published that in form of a self declaration.

LIASION WITH NATIONAL UNIVERSITIES

ECQA established cooperation with national universities who teach job roles with ECTS. The same job roles are offered with ECVET on the market by training bodies.





ANNEX D REFERENCES

- [1] CREDIT Project, Accreditation Model Definition, MM 1032 Project CREDIT, Version 2.0, University of Amsterdam, 15.2.99
- [2] DTI Department of Trade and Industry UK, **British Standards for Occupational Qualification**, *National Vocational Qualification Standards and Levels*
- [3] R. Messnarz, et. al, *Assessment Based Learning centers*, in : Proceedings of the EuroSPI 2006 Conference, Joensuu, Finland, Oct 2006, also published in Wiley SPIP Proceeding in June 2007
- [4] Richard Messnarz, Damjan Ekert, Michael Reiner, Gearoid O'Suilleabhain, *Human resources* based improvement strategies - the learning factor (p 355-362), Volume 13 Issue 4, Pages 297 - 382 (July/August 2008), Wiley SPIP Journal, 2008
- [5] European Certification and Qualification Association, ECQA Guide, Version 3, 2009,
 www.ecqa.org, Guidelines
- [6] Richard Messnarz, Damjan Ekert, Michael Reiner, Europe wide Industry Certification Using
 Standard Procedures based on ISO 17024, in: Proceedings of the TAEE 2012 Conference, IEEE
 Computer Society Press, June 2012
- [7] The European Skills/Competences, qualifications and Occupations (ESCO), https://ec.europa.eu/esco/portal/home
- [8] The European Qualifications Framework (EQF), <u>https://www.cedefop.europa.eu/en/events-</u> and-projects/projects/european-qualifications-framework-eqf
- [9] European Credit Transfer and Accumulation System (ECTS), https://ec.europa.eu/education/resources-and-tools/european-credit-transfer-andaccumulation-system-ects_en
- [10] The European Credit system for Vocational Education and Training (ECVET), <u>https://ec.europa.eu/education/resources-and-tools/the-european-credit-system-for-vocational-education-and-training-ecvet_en</u>